Flag Block BVQG Exchange June 2019 (unfinished block 12 ½" x 12 ½")

Cream or White Print	1 square 3 ¼" x 3 ¼" (A)
	2 squares 2 7/8" x 2 7/8" (B)
	1 rectangle (D) 2 3/8" x 6 7/8" ***
	1 rectangle (E) 2 1/8" x 12 ½" ***
Navy Print for Pinwheel	1 square 3 ¼" x 3 ¼" (A)
Navy Print for top left corner	2 squares 3 ¾" x 3 ¾" (C)
2 Red Prints, ***from each*** cut	1 rectangle (D) 2 3/8" x 6 7/8" ***
	1 rectangle (E) 2 1/8" x 12 ½" ***

*** NOTE: I cut my rectangles about ¾ " longer and then squared block to 12 ½" x 12 ½" when completed.

Join patches A, B and C to make the Pinwheel.

Join the D and E patches into sections as shown.

Join the Pinwheel and the sections to complete the block.

Trim the block to 12 ½" x 12 ½".



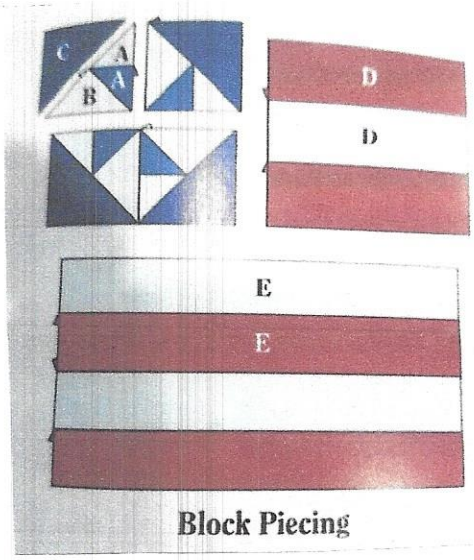

"Old Glory". Pattern by Maria Peagler in Quiltmaker's 1000 Blocks.

Please contact Lori Ringwelski if you have any questions. ringwel@swbell.net
Home: 913-385-5230 Cell: 913-963-8505


A
A

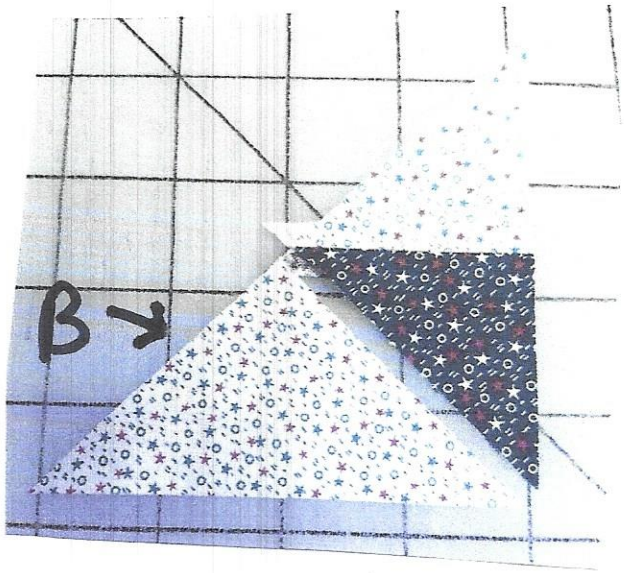
B

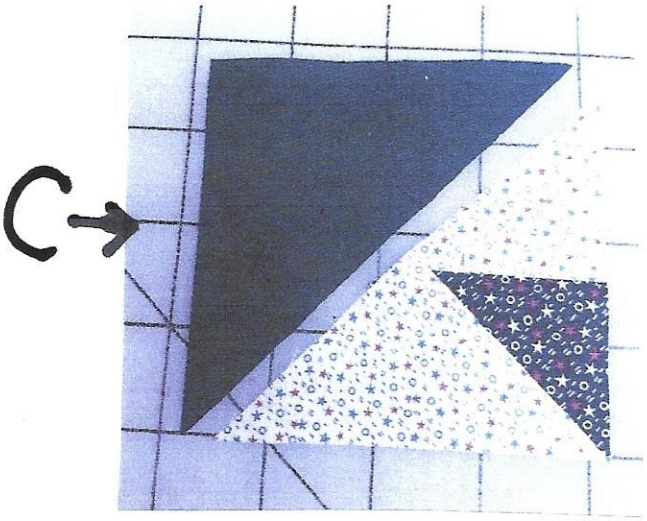
C